

Model K1 Pressure Transmitter



LOOK FOR THIS AGENCY MARK ON OUR PRODUCTS



APPLICATIONS

Hydraulic, refrigeration, machine tool, test/measurement, pump control, HVAC, medical, construction equipment and all general purpose industrial process applications

FEATURES:

- 0.5% and 1.0% accuracy
- Vac.-20,000 psi pressure range
- FM approved (optional)
- Superior long-term stability and repeatability
- Stainless steel NEMA 4X enclosure
- Current/voltage output
- · Wide range of electrical connections available
- Optional panel meter digital display see Ashcroft model 2269

The Ashcroft® K1 is a proven and versatile pressure transducer/transmitter incorporating polysilicon thin film technology. Modern low-pressure chemical vapor deposition methods provide simple, stable molecular bonds between the metal diaphragm and a polysilicon strain gage bridge. There are no epoxies or bonding agents to contribute to signal instability or drift. The integral metal diaphragm and polysilicon bridge are virtually unaffected by shock, vibration or mounting.

These transmitters are offered in many standard pressure ranges with either current or voltage output signals. Transmitter performance is directly traceable to the National Institute of Standards and Technology. A calibration test certificate is available with each transmitter.

PERFORMANCE SPECIFICATIONS

Accuracy Class (Span): ±0.5% ±1.0% Includes non-linearity (Terminal Point Method), hysteresis, non-repeatability, zero offset and span setting errors

±0.25% Best Fit Straight Line (BFSL) ±0.4% (Includes non-linearity, hysteresis and non-repeatability errors)

Interchangeability ±0.25% ±0.6% Durability: 108 cycles 20/80% span with negligible performance change

Stability: ±0.5% Span/yr

ENVIRONMENTAL SPECIFICATIONS

Temperature Limits:

Storage: –54 to 121°C $(-65 \text{ to } +250^{\circ}\text{F})$ Operating: -28 to 82°C (-20 to +180°F) Comp. Range: -28 to 71°C $(-20 \text{ to } +160^{\circ}\text{F})$

Thermal Coefficients: (68°F (20°C) ref.) % Span/°F:

Accuracy Class: 0.5% <u>1%</u> ±0.028% ±0.04% ZER0 SPAN ±0.028% ±0.04% Optional (0.5% Accuracy Class only): ZER0 ±0.014% ±0.014% SPAN N/A

Multiply thermal zero coefficients by 1.5 on 0/30 psi, vac/15 range and by 3 on 0/15 and vac/0

Humidity: No performance effect at 95% relative humidity-noncondensing

FUNCTIONAL SPECIFICATIONS

Standard Rannes (nei) naune comnound-

otanuaru	Hanyes	(psi) yauye,	compound.
0/15*	0/300	0/5000	vac./60*
0/30*	0/500	0/7500*	vac./45*
0/60*	0/750	0/10,000	* vac./30*
0/100	0/1000	0/15,000	* vac./15*
0/150	0/2000	0/20,000	* vac./0*
0/200	0/3000)	

*1% accuracy ranges only.

Consult factory for nonstandard ranges\.

Overpressure Limits (F.S.):

	15- 2000	3000-	7500-
ъ ,		<u>5000</u>	20,000
Proof	200%	150%	120%
Burst	800%	300%	150%

Vibration Sweep: Less than ±0.1%F.S. effect for 0-2000 Hz at 20 g's in any axis

Shock: Less than ±0.05% F.S. effect for 100 g's, 20ms shock in any axis

Response Time: Less than 5 ms Position Effect: Less than 0.01% F.S.

ELECTRICAL SPECIFICATIONS

Output Signal (consult factory for options):

4-20mA (2 wire) 1-5 Vdc (3 wire)

1-6 Vdc (3 wire)

1-11 Vdc (3 wire) (minimum excitation 15 Vdc)

Power Requirements: 10-36 Vdc unregulated,

<3mA for voltage output





Model K1 Pressure Transducer/Transmitter

PHYSICAL SPECIFICATIONS

Enclosure: NEMA 4X (NEMA 1 only if <500 psig if electrical termination is Bendix® or Hirschmann®)

Weight: 2 oz. (approx. w/o cable)
Reverse Polarity Protected

Case: 300 series stainless steel

Cable: No. 24 AWG, 36? PVC, shielded, vented, UL

approved

MATERIALS:

Diaphragm: 17-4 PH stainless steel **Standard Process Connections:**

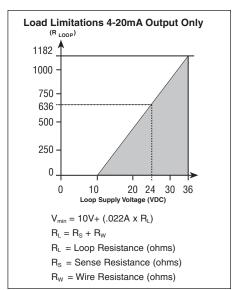
(316 stainless steel)

1/4 NPT male or female 1/4 NPT male or female

4 NPT male or femal 4 SAE-J-514 (male)

¼ AMINCO (female) required for pressures over

10,000 psi Other connections available



HAZARDOUS LOCATION CERTIFICATIONS

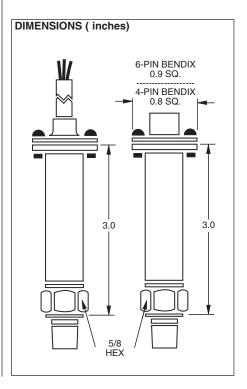
Factory Mutual 🤲 approvals:*

Intrinsically Safe for use in: Class I, II, III, Div. 1, Groups A, B, C,D, F, G when used with safety barriers in accordance with Ashcroft drawing

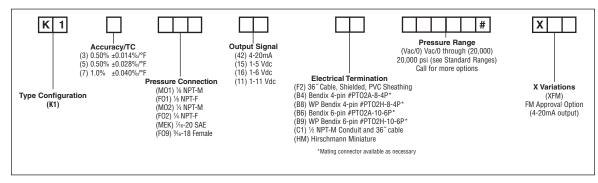
71B212 Sht (1-3).

Nonincendive for: Class I, Div. 2, Groups A, B, C, D Special Protection for: Class II, III, Div. 2, Group F, G

*Note: Available with 4-20mA output only



How To Order



ISO 9001

BULLETIN PT-1

All specifications are subject to change without notice. All sales subject to standard terms and conditions. © Ashcroft Inc. 2009 11/09 Ashcroft Inc., 250 East Main Street, Stratford, CT 06614 USA Tel: 203-378-8281 • Fax: 203-385-0408 email: info@ashcroft.com • www.ashcroft.com